

Performance report | 31 July 2024

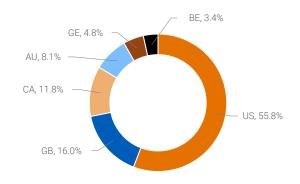
Quay Global Real Estate Fund (Unhedged)

Net returns

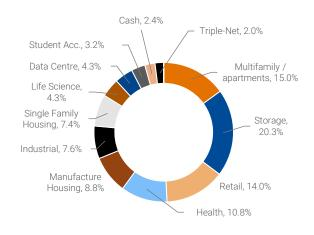
	1 mth	3 mths	6 mths	1 year	2 years p.a.	3 years p.a.	5 years p.a.	10 years p.a.	Since inception ² p.a.
Fund	+7.37%	+9.61%	+8.26%	+14.05%	+5.77%	+2.06%	+4.92%	+10.15%	+10.05%
Benchmark ¹	+8.45%	+9.41%	+7.69%	+10.24%	+2.33%	-0.24%	+1.50%	+6.30%	+6.24%
Value added	-1.07%	+0.20%	+0.56%	+3.81%	+3.44%	+2.30%	+3.42%	+3.86%	+3.81%

Performance figures include dividends and are after all fees and costs and gross of any earnings tax, but after withholding tax. 'Value added' calculation does not use rounded performance figures. Past performance is not indicative of future performance.

Geographic weighting



Sector weighting

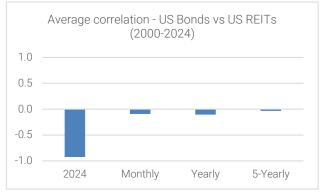


Commentary

Global real estate had a strong month, with the index returning +5.5% on a local currency basis and +8.4% on an AUD basis. The fund returned net +7.4% in July.

The sector likely benefited from the renewed expectations of multiple interest rate cuts in the US in 2024. US inflation data released during the month was below forecast and the unemployment rate rose again unexpectedly. Despite holding rates steady at their July meeting, the US Fed cited they are seeing 'further progress' towards its inflation goal and are watching the labour market 'really carefully'. Fed Chairman Powell also indicated that a rate cut in September 'is on the table.'

This month's returns highlight just how sensitive the listed real estate sector has been in the past few years to fluctuations in interest rate expectations. The chart below shows that there is a negative correlation of -0.9 between changes in US REIT prices and US bond yields in 2024. Importantly, it also shows that in the longer term, there is no correlation – because REIT prices are driven by underlying real estate fundamentals.



Source: Bloomberg, Quay Global Investors



With the US Fed on the verge of rate cuts, and central banks in the UK, Europe and Canada having already cut, investors may be thinking about their allocation to the REIT sector. In this month's Investment Perspectives we discuss the timing of allocations and highlighting why in our view there may be some good days ahead for listed real estate.

Reporting season for second quarter results commenced this month. A highlight so far has been US strip centre retail REIT Brixmor, who reported record leased occupancy for the third consecutive quarter, now sitting 300bps above 4Q19 levels. Spreads on new and renewal leases were +28%, a new record high.

Some interesting real estate related news released during the month included:

- Unite Group (UK Student Accommodation) raises circa GBP450m via an equity offering to fund acquisition and development opportunities. The offer price was at a 2.6% discount to the last close, implying the equity was issued at a low-5% EPRA net initial yield. Investment opportunities for Unite on average are at circa 7% net yield.
- Lineage, the world's largest cold storage logistics operator raised ~US\$5bn in the largest REIT IPO ever. Proceeds were used to repay debt. The IPO was priced at US\$78/share, implying a 20x EV/EBITDA multiple.
- Reuters reported that Blackstone is in early negotiations to acquire ROIC, a US\$3.2bn enterprise value US strip centre retail REIT. No details on pricing were revealed, however ROIC's share price rose +21% on the day of trading, and US strip centre REITs rose 4% on average.
- Reuters reported that Equinix (US Data Centre) is looking to sell a minority stake in its Hong Kong facilities, which could be valued at US\$2billion. This follows reports by Bloomberg earlier in the year that Vantage Data Centers are looking to sell its Hong Kong data centres portfolio.
- Analysis by Costar reveals that office buildings in the US that are 10 years or older have lost nearly 420 million square feet of occupancy since the beginning of 2020.

Top contributors to returns for the month came from positions in Australian Retail and US Industrial. The only detractor was a position in US Single Family Housing.

Fund details

Feature	Information				
APIR Code	BFL0020AU				
Investment objective	To generate a real total return of at least 5% above CPI per annum over a 5+ year investment horizon				
Portfolio managers	Chris Bedingfield/Justin Blaess				
Stock number	24				
Fund size	A\$652.6m				
Inception date	30 July 2014 ²				
Recommended investment period	Long term (5+ years)				
Minimum investment (AUD)	\$20,000				
Additional investment (AUD)	\$5,000				
NAV ³	1.4468				
Buy/Sell spread	+/-0.20%				
Entry/Exit fees	Nil				
Distributions	Bi-annual				
Management fees and costs ⁴	0.87%				

How to invest

The Fund is open to investors directly via the PDS (available on our website) or the following platforms. Visit How to invest to find out more.

Platforms

AMP (My North, North, Mason Stevens

Summit, iAccess) MLC (Navigator, Wrap) BT Asgard (Infinity eWrap) Netwealth (Super Service, BT (Panorama) Wrap Service, IDPS)

CFS (FirstChoice, FirstWrap) Oasis (Wealthtrac) Dash Powerwrap (IDPS)

Hub24 (Super, IDPS) Praemium (Non Super, Super)

Macquarie Wrap (IDPS,

Super)

Get in touch



quaygi.com



client.experience@bennelongfunds.com



📏 1800 895 388 (AU) or 0800 442 304 (NZ)

- Benchmark is the FTSE/ EPRA NAREIT Developed Index Net TR AUD. Source: FTSE International Limited ("FTSE") @ FTSE 2017. "FTSE®" is a trade mark of the London Stock Exchange Group companies and is used by FTSE International Limited under licence. "NAREIT®" is a trade mark of the National Association of Real Estate Investment Trusts and "EPRA®" is a trade mark of European Public Real Estate Association and all are used by FTSE under licence. All rights in the FTSE indices and / or FTSE ratings vest in FTSE and/or its licensors. Neither FTSE nor its licensors accept any liability for any errors or omissions in the FTSE indices and / or FTSE ratings or underlying data. No further distribution of FTSE Data is permitted without FTSE's express written consent.
- ² The Quay Global Real Estate Fund (Unhedged) was launched on 30 July 2014 by another trustee, and the above performance data relates to this strategy. Bennelong assumed responsibility as replacement trustee on 31 January 2016. For performance history relating to this date, please contact Client Experience on 1800 895 388 (AU) or 0800 442 304 (NZ) or client.experience@bennelongfunds.com.
- ³ Adjusted for expected withholding taxes.
- 4 Management fees and costs consist of annual management fee rate and capped recoverable expenses. For a detailed split of the fees and costs, please refer to the fund(s) PDS.

This information is issued by Bennelong Funds Management Ltd (ABN 39 111 214 085, AFSL 296806) (BFML) in relation to the Quay Global Real Estate Fund (Unhedged). The Fund is managed by Quay Global Investors, a Bennelong boutique. This is general information only, and does not constitute financial, tax or legal advice or an offer or solicitation to subscribe for units in any fund of which BFML is the Trustee or Responsible Entity (Bennelong Fund). This information has been prepared without taking account of your objectives, financial situation or needs. Before acting on the information or deciding whether to acquire or hold a product, you should consider the appropriateness of the information based on your own objectives, financial situation or needs or consult a professional adviser. You should also consider the relevant Information Memorandum (IM) and or Product Disclosure Statement (PDS) which is available on the BFML website, bennelongfunds.com, or by phoning 1800 895 388 (AU) or 0800 442 304 (NZ). Information about the Target Market Determinations (TMDs) for the Bennelong Funds is available on the BFML website. BFML may receive management and or performance fees from the Bennelong Funds, details of which are also set out in the current IM and or PDS. BFML and the Bennelong Funds, their affiliates and associates accept no liability for any inaccurate, incomplete or omitted information of any kind or any losses caused by using this information. All investments carry risks. There can be no assurance that any Bennelong Fund will achieve its targeted rate of return and no guarantee against loss resulting from an investment in any Bennelong Fund. Past fund performance is not indicative of future performance. Information is current as at the date of this document. Quay Global Investors Pty Ltd (ABN 98 163 911 859) is a Corporate Authorised Representative of BFML.